



# **Concealed** Deck Faucets



#### Introducing our redesigned concealed deck faucets.

**Chicago Faucets undermount faucets are better than ever before** and more installer friendly than any other concealed deck faucet on the market. All new spout designs, choice of body styles, pre-assembled parts, and vandal resistant features help deliver durable performance and an easier installation. With interchangeable handles, spouts, outlets, and cartridges and a lifetime warranty on the valve body – you get a faucet that not only lasts, but one that meets any application.



# Two new contemporary spout designs for added versatility.

**High style meets commercial quality** with our new 404 and 405 Series spout designs. These solid brass, sleek spout designs feature an integrated shank for extreme durability. Available with a choice of handles and flow rates. Models available with an integral pop-up drain.



# From top to bottom, **the best commercial faucets you can buy.**

#### Interchangeability

Unsurpassed interchangeability and compatible with the Chicago Faucets handles, spouts, outlets, and cartridges you already use.

#### Quality

True commercial quality with one-piece cast brass spout and shank.

#### Vandal Resistant

Reduce abuse with vandal resistant handles.

#### Adjustable

The widest range of applications with a fullythreaded valve body that adjusts to almost any deck thickness.

#### Easy Installation

Save time with fewer parts and pre-assembled components for installation in just a matter of minutes.

#### Strength

Built to last with a solid, one-piece, cast brass body for maximum strength and stability.

#### Flexible

Added installation flexibility with models featuring flexible hoses for adjustable handle placement.



#### Concealed deck with one-piece body.

**Installs in just minutes, but lasts a lifetime.** Chicago Faucets concealed deck faucets with one-piece bodies help deliver durable performance and are easier to install than any other commercial faucet on the market. Pre-assembled parts eliminate extra handling and assembly at the job site. Interchangeability with all current Chicago Faucets components – from outlets to cartridges – provides unsurpassed flexibility, ease of maintenance, and helps extend the life of the faucet.

- Precise alignment and extra strength with a solid, one-piece cast brass body designed for demanding commercial applications
- Faster, one-person installation with fewer parts and pre-assembled components



#### Concealed deck with adjustable centers.


Adjustability has never been this easy. Chicago Faucets concealed deck faucets are better than ever before and more installer friendly than any other commercial faucet on the market. Flexible hoses allow for almost unlimited handle placement, while the pre-assembled parts and individual testing help deliver durable performance and an easier installation.

- Easy and extremely flexible installation
- Handle placement within 6" to 26" from the spout center



## A wide selection of **spout options** for any decor.

**More choices for even more versatility.** Our interchangeable design allows you to bring a single concealed deck solution to multiple rooms in the building. From a low-profile spout for the restroom to a gooseneck spout for the kitchen, you can count on Chicago Faucets to provide more options than any other commercial faucet brand.



# 404 Series

- 3″ high cast brass spout
- Choice of 8" fixed centers, fully adjustable
  6" 26" centers, and single supply models
- Available with pop-up drain
- Optional vandal resistant outlets available
- Flow rates from 0.35 to 2.2 GPM



404 Series with pop-up



# 405 Series

- 5-5/8" high cast brass spout
- Choice of 8" fixed centers, fully adjustable 6" 26" centers, and single supply models
- Available with pop-up drain
- Optional vandal resistant outlets available
- Flow rates from 0.35 to 2.2 GPM



405 Series cold water only



## 200 Series

- Choice of L-type, gooseneck, or high arc spout
- 8" fixed centers
- Available with side spray
- Optional vandal resistant outlets available
- Flow rates from 1.5 to 2.2 GPM



200 Series with side spray



## 786-H and 2304 Series

- Choice of gooseneck spouts
- Fully adjustable centers
- Available with side spray
- Optional vandal resistant outlets available
- Flow rates from 1.5 to 2.2 GPM



2304 Series with side spray

# The Smart Choice

### For Any Application.

We can help take the hassle out of selecting the right products for your building. With a variety of fittings for every need, we enable engineers, designers, and contractors to improve water delivery throughout the entire facility.

To learn more about the options available, visit our website or contact us directly to discuss your requirements today.

Call: 847/803-5000

Write: customerservice.us@chicagofaucets.com

Visit: chicagofaucets.com/support/where-to-buy to find your Sales Representative or a Chicago Faucets plumbing distributor near you.





Chicago Faucets, a member of the Geberit Group, is the leading brand of commercial faucets and fittings in the United States, offering a complete range of products for schools, laboratories, hospitals, office buildings, food service, airports, and sports facilities. Whatever your requirements may be, Chicago Faucets offers standard and made-to-order products that are designed to meet any commercial application.

© 2021 The Chicago Faucet Company. Product specifications subject to change without notice.

CF2008 07/21

